Imperial College London

Covid-19 behaviours in Thailand

▶ Report May 2020

Insights and trends in people's behaviours related to COVID-19. Brought to you by a team of health and behavioural experts at the Institute of Global Health Innovation (IGHI) at Imperial College London and YouGov. These reports are created on a regular basis, following new survey results.



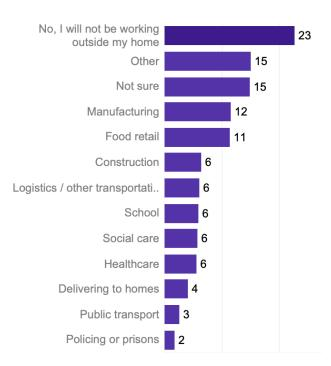


How are people in Thailand responding?

▲ As of May 3rd 2020

This report looks at insights from Thailand covering April 6th through May 3rd

Thinking about the next 7 days... will you be working outside your home in one of the following roles? Mark all that apply..



59%



if people in Thailand are staying home or only leaving the house once a day

23%



of people in Thailand are not planning on working outside the home the following week

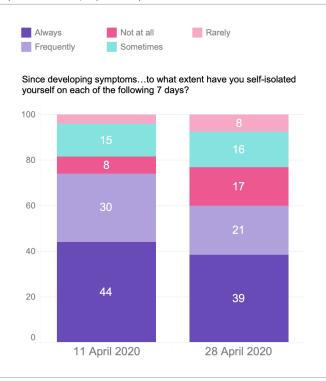
15% are not sure and 15% will work outside the home in a role not mentioned. Of the roles included, **manufacturing workers** account for the largest share of people working outside the home





How are behaviours in Thailand changing?

Compared to early April, respondents in Thailand are...

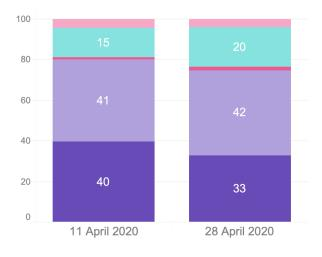




more likely to NOT isolate after developing symptoms



Thinking about the last 7 days... how often have you avoided going out in general to protect yourself or others from coronavirus (COVID-19)? As a reminder, please exclude any measures that you have already taken for reasons other than coronavirus (COVID-19). %



7pp*

less likely to always avoid going out

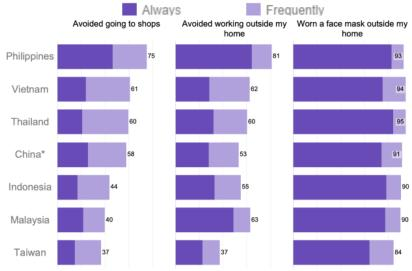
^{*}pp= percentage point



How does Thailand's behaviour compare to other countries?

Compared to other Asian countries surveyed the same week (April 27th through May 3rd) respondents in Thailand were ...

Comparable to Vietnam and China in likelihood of avoiding shops or working outside the home, comparable to Asian countries in likelihood of wearing a face mask outside



More likely than the Philippines and China to avoid contacts outside the home; comparable to Malaysia

Thinking about the last 7 days...how often have you come into physical contact with someone outside your household? (excluding those in your household) %

Thinking about the last 7 days...how often have you come into physical contact with someone outside your household? (excluding those in your household) %

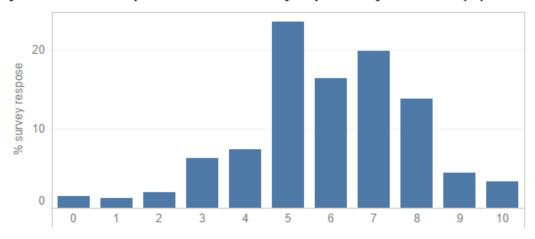
	0 =	1 to 2	3 to 4	5 to 9	10 to 19	20+
Malaysia	38	26	13	14		
Thailand	32	32	15	13		
Philippines	31	24	17	18		
China*	20	23	14	21	15	7
Indonesia	19	21	18	24	13	
Taiwan	18	23	13	20	17	8
Vietnam	13	17	12	19	24	15

^{*}Survey responses from China are representative of the 'online population'

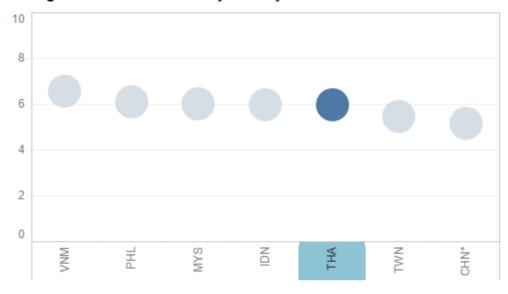


How does life satisfaction in Thailand compare to that of its peers?

Please imagine a ladder with steps numbered from zero at the bottom to 10 at the top. The top of the ladder represents the best possible life for you and the bottom of the ladder represents the worst possible life for you. On which step of the ladder would you position yourself in? (%)



Average Cantril ladder score by country



The Cantril ladder serves as a proxy for life satisfaction. Life satisfaction is a powerful measure of the quality of people's lives. The annual World Happiness Reports attributes the differences over time and between countries to good health, income and the quality of the social environment. These factors are changing under COVID-19, often in ways we have never experienced before. The YouGov life satisfaction data, collected regularly as the pandemic evolves in each survey country, provide a valuable barometer reading of life under COVID-19, reflecting each country's institutions and policies.

*Survey responses from China are representative of the 'online population'



How stringent is the government of Thailand compared to its peers?

The University of Oxford's Stringency Index is a measure of the number and strictness of government policies in response to the Covid-19 outbreak. Stringency Index range is from 0 - 100. Numbers below are for May 3rd

Darker shades in the map below are indicative of higher stringency indices



Thailand

84

Philippines

83

Vietnam

77

Malaysia

71

Indonesia

71

China

59

Taiwan

29



About this report

Led by Imperial College London's Institute of Global Health Innovation (IGHI) and YouGov

Imperial College London

Institute of Global Health Innovation

- Professor the Lord Ara Darzi of Denham Co-Director, IGHI
- ► Melanie Leis

 Director, Big Data
 and Analytical Unit (BDAU), IGHI
- ► Gianluca Fontana
 Operations Director
 and Senior Policy Fellow, IGHI
- ► Dr Hutan Ashrafian Scientific Advisor, IGHI

- ► Dr David Nabarro Co-Director, IGHI Special Envoy of WHO Director General on COVID-19
- ► Sarah P. Jones
 Faculty of Medicine,
 Department of Surgery &
 Cancer Research Postgraduate
- Dr Roberto Fernandez Crespo Analytics Fellow, BDAU
- ► Dr Manar Shafat Contributor, BDAU

Research contributors



Professor John F. Helliwell Co-editor, World Happiness Report

Vancouver School of Economics at the University of British Columbia, Research Associate of the NBER and Distinguished Fellow of the Canadian Institute for Advanced Research

Professor Jeffrey D. Sachs Co-editor, World Happiness Report

Director of the Center for Sustainable Development at Columbia University Director of the UN Sustainable Development Solutions Network and SDG Advocate under Secretary-General António



Professor the Lord Richard Layard Co-editor, World Happiness Report

Founder-Director of the Centre for Economics Performance at the London School of Economics Co-founder of Action for Happiness

Professor Jan-Emmanuel De Neve Co-editor, World Happiness Report

Director of the Wellbeing Research Centre at University of Oxford KSI Fellow and Vice-Principal of Harris Manchester College

Realised by

MADE BY MANY

Contributors to the Imperial College London - YouGov survey include: Professor Helen Ward, Dr. Christina J. Atchinson, Dr. Benjamin C. Lambert, and Gavin Ellison

The Imperial College London - YouGov team wishes to express their grateful support to Stephan Shakespeare, Marcus Roberts, Alex MacIntosh, Chris Curtis, Eir Nolsoe, Sharon Paculor, Lenny Naar, Alice Blencowe, Steve Adams from Visual DJ Ltd. and volunteers from Made by Many: Rebecca Foy, Anna Pagan, Gareth Cozens, Callum Jefferies, Neethu Mathew, Micha Nicheva, Kristof Goossens

Supporters



This research is made possible by generous support for the public good from YouGoy Plc.

The Imperial College London - YouGov team gratefully acknowledges the kind support of Edelman Intelligence for their global social listening contribution

Question for the research team? Get in touch here
Press enquiry? Contact Dr. Justine Alford at j.alford@imperial.ac.uk

Imperial College London



For more behavioural data on a global level, visit <u>coviddatahub.com</u> to explore our interactive charts

The <u>CovidDataHub.com</u> project is a joint collaboration between the Institute of Global Health Innovation (IGHI) at Imperial College London and YouGov Plc to gather global insights on people's behaviours and life satisfaction in response to COVID-19. The research covers 29 countries and surveys are conducted on a regular basis since the first week of April.

This report is designed to provide insights on how different populations are responding to the pandemic, helping public health bodies in their efforts to limit the impact of the disease. Anonymised respondent level data is generously made available for all public health and academic institutions globally by YouGov Plc at our <u>GitHub site</u>.

In collaboration with



